

# US Cities Exposed: Industries and ICS

A Shodan-Based Security Study of Exposed Systems and Infrastructure in the US

Numaan Huq, Stephen Hilt, and Natasha Hellberg Trend Micro Forward-Looking Threat Research (FTR) Team

#### TREND MICRO LEGAL DISCLAIMER

The information provided herein is for general information and educational purposes only. It is not intended and should not be construed to constitute legal advice. The information contained herein may not be applicable to all situations and may not reflect the most current situation. Nothing contained herein should be relied on or acted upon without the benefit of legal advice based on the particular facts and circumstances presented and nothing herein should be construed otherwise. Trend Micro reserves the right to modify the contents of this document at any time without prior notice.

Translations of any material into other languages are intended solely as a convenience. Translation accuracy is not guaranteed nor implied. If any questions arise related to the accuracy of a translation, please refer to the original language official version of the document. Any discrepancies or differences created in the translation are not binding and have no legal effect for compliance or enforcement purposes.

Although Trend Micro uses reasonable efforts to include accurate and up-to-date information herein, Trend Micro makes no warranties or representations of any kind as to its accuracy, currency, or completeness. You agree that access to and use of and reliance on this document and the content thereof is at your own risk. Trend Micro disclaims all warranties of any kind, express or implied. Neither Trend Micro nor any party involved in creating, producing, or delivering this document shall be liable for any consequence, loss, or damage, including direct, indirect, special, consequential, loss of business profits, or special damages, whatsoever arising out of access to, use of, or inability to use, or in connection with the use of this document, or any errors or omissions in the content thereof. Use of this information constitutes acceptance for use in an "as is" condition.

## Contents

<u>4</u> Exposed Critical Sectors

26 Exposed ICS Devices

35 Defensive Strategies

<u>37</u> Conclusion

NA MAL

38 Appendix DISCLAIMER: At no point during this research did we perform any scanning or attempt to access any of the Internet-connected devices and systems. All published data, including screenshots, were collected via Shodan. Note that any mention of brands in this research does not suggest any issue with the related products but only that they are searchable in Shodan.

As the Internet of Things (IoT) becomes the new norm, enterprises are taking advantage of the speed, convenience, and richness of data offered by Internet-connected devices, from simple smart light controllers to machine-to-machine communication and automation technologies. This enables different organizations, including industrial environments, to identify problems and inefficiencies sooner and streamline processes, which in turn allows them to deliver faster and better services. But, truth be told, today's society is adopting connected technologies at a faster rate than we are able to secure them. Caution dictates that in addition to exploring new opportunities with IoT, we also examine the implications and repercussions of an all-devices-online world. There is a strong likelihood that some of the Internet-connected devices and systems running daily operations may be inadvertently exposing sensitive information, which could potentially jeopardize everyone's safety and security.

The primary goal of this research paper is to build public awareness about exposed cyber assets and highlight problems and issues associated with their exposure. We define "exposed cyber assets" as Internet-connected devices and systems that are discoverable on Shodan or similar search engines and can be accessed via the public Internet.

Several research papers and conference talks have been published and presented that explore these problems and issues, but in this paper, we studied exposed cyber assets from the macroscopic perspective of cities. We profiled exposed cyber assets in critical sectors that are integral to the daily functioning of cities (i.e., government, emergency, healthcare, utilities, financial services, and education sectors). We also profiled exposed industrial control systems (ICS) that are used to control operations such as building automation, traffic system management, manufacturing processes, power generation, and so on.

Some of the highlights from our research are:

- In the emergency services sector, Houston, Texas and Lafayette, Louisiana had the highest number of exposed cyber assets.
- In the financial services sector, New York City, the financial hub of the US, had the highest number of exposed cyber assets.
- In the utilities sector, exposed cyber assets are mostly located in small cities and towns; not in big cities.
- In the education sector, there are a lot of exposed cyber assets; Philadelphia alone had more than 65,000 exposed devices.

We found that the top 4 exposed ICS protocols were MODBUS®, BACnet, EtherNet/IP, and Tridium Fox. We also found screenshots of exposed Human Machine Interfaces (HMIs) used in industrial environments, some of which were outside the US. The exposed cyber assets profiled in this research are critical to the daily functioning of cities and can impact many if not all residents. This is a follow-up research to "Exposed US Cities in Shodan"<sup>1</sup> where we profiled "all manners of" exposed cyber assets in the top 10 US cities by population.

With the proliferation of cyberterrorism by rogue nations and terrorist groups, exposed cyber assets pose serious threats to both national security and the daily functioning of cities. Important questions that need answers include "Who is responsible for safeguarding and policing exposed cyber assets?"; "And how?"; and "What awareness campaigns do we run to better protect city cyber infrastructure?" In this paper, we will also provide some helpful security guidelines to protect critical infrastructure networks.

## Exposed Critical Sectors

Today, 54% of the world's population lives in urban areas, a proportion that is expected to increase to 66% by 2050.<sup>2</sup> According to the 2010 US Census, that number is even higher in the US, with 81% of the country's population living in urban areas.<sup>3</sup> The largest metropolitan statistical areas in the US are home to between 5 and 20 million residents.<sup>4</sup> Big cities require an extensive array of goods, services, and facilities for the daily operations of financial service providers, healthcare facilities, educational institutions (primary, secondary, and tertiary), government offices (federal, state, and municipal), retail networks, agricultural suppliers, utilities (power, water, gas, sanitation, etc.) providers, transportation networks, manufacturing facilities, communication infrastructure, security and policing service providers, and so on. These critical sectors are the organs of the modern metropolis.

There is a significant overlap between a city's critical and national critical infrastructure. Instead of studying exposed cyber assets from a national critical infrastructure perspective, we chose to focus on exposed cyber assets that can impact daily city operations. Whether we are studying the problem from a national or municipal level, what remains constant are the mutual interdependencies between critical infrastructure, which guarantee that any disruption in one will have several orders of impact in others. For instance, a computer intrusion in the energy sector causing service disruption will likely impact several other sectors, which may eventually impact the delivery of life-sustaining services in hospitals. Mutual interdependencies between critical infrastructure is a very important and complex topic that is not very well understood and can have a perceptible effect on many if not all residents. A detailed discussion of critical infrastructure dependencies can be found in the Appendix.

In this paper, we examined the Shodan US scan data for February 2016. The data set contains a total of 178,032,637 records generated from scanning 45,597,847 unique IPv4 and 256,516 unique IPv6 addresses. The raw scan data was indexed using Elasticsearch and queried using Kibana, which allowed us to search more than 550 fields versus 40 fields using Shodan's Web interface.

In this section, we profiled exposed cyber assets in organizations from six critical sectors—government, emergency services, healthcare, utilities, financial, and education. The results presented here are for all US cities. The critical sectors are essential in daily city operations and can perceptibly affect many if not all residents.

One of the data fields populated by Shodan is org: (organization name). We did keyword searches on the org: data field to identify organizations that belong to our target critical sectors. There are many more sectors in addition to the six sectors we profiled that were not included in this report. These include transportation, communications, food, energy, and others.

We excluded cloud service providers such as Amazon, Azure, Akamai, CloudFlare, and others from the queries so we can focus on "actual" connected versus online virtual devices. It is also worth noting that not all of the fields in every scan record were populated (e.g., not every record has the device field populated).

### Government

Organizations that belong to the government sector were identified in the Shodan US scan data using keywords such as "city of," "county of," "government," "bureau of," "executive office," and so on. Please note that it is not possible to get 100% coverage of all organizations that belong to the target sector using keyword search alone. Our observations on exposed cyber assets in the government sector are:

- Lafayette, Louisiana and Saint Paul, Minnesota have more exposed cyber assets than Washington DC.
- Wireless access points (WAPs), printers, firewalls, and webcams make up the bulk of exposed devices.
- Windows® (7, 8, and XP) is the most commonly used OS.
- Organizations in the government sector prefer using Microsoft Internet Information Server (IIS) Web server instead of Apache.
- Web servers that communicate over ports 80 (HTTP) and 443 (HTTPS) are commonplace.
- Shodan found multiple unpatched vulnerable servers running in these organizations.

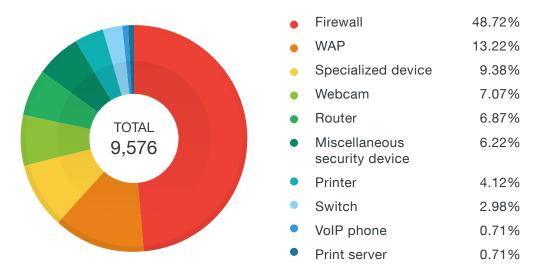


Figure 1: Exposed device types in the government sector

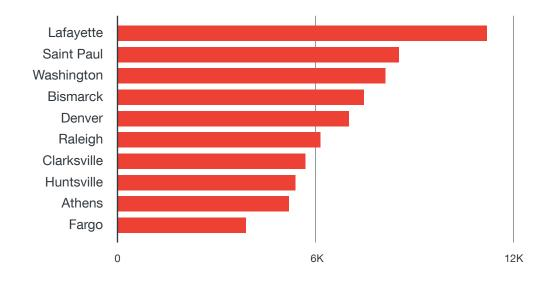


Figure 2: Cities with the highest number of exposed cyber assets in the government sector

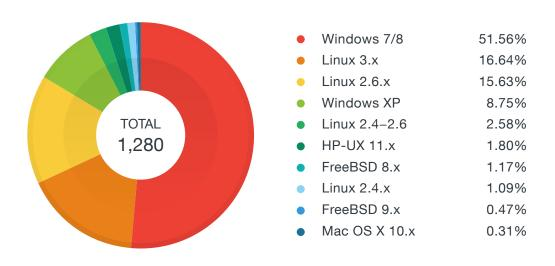


Figure 3: Exposed OSs in the government sector

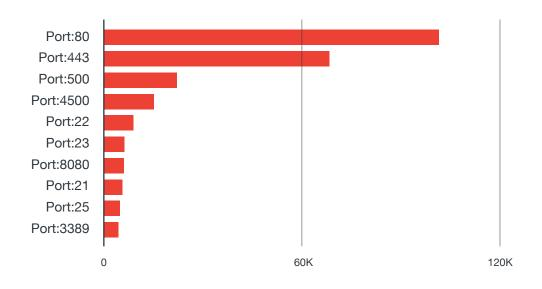


Figure 4: Exposed ports in the government sector

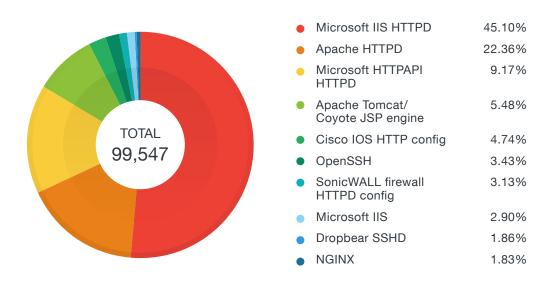


Figure 5: Exposed products in the government sector

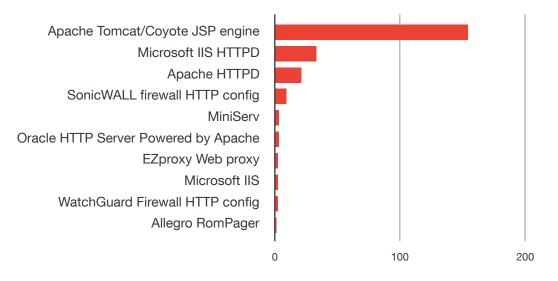


Figure 6: Exposed vulnerable products in the government sector

### **Emergency Services**

Organizations that belong to the emergency services sector were identified in the Shodan US scan data using keywords such as "emergency," "rescue," "fire," "police," "ambulance," and others. Please note that it is not possible to get 100% coverage of all organizations that belong to the target sector using keyword search alone. Our observations on exposed cyber assets in the emergency services sector are:

- Houston, Texas and Lafayette, Louisina had the highest number of exposed cyber assets.
- Printers and firewalls make up the bulk of exposed devices.
- Shodan retrieved only eight banners with OS names-four Linux<sup>®</sup> and four Windows.
- Organizations in the emergency services sector prefer using Microsoft IIS instead of Apache.
- Web servers that communicate over ports 80 (HTTP) and 443 (HTTPS) are commonplace.
- Shodan did not find any vulnerable server running in these organizations.

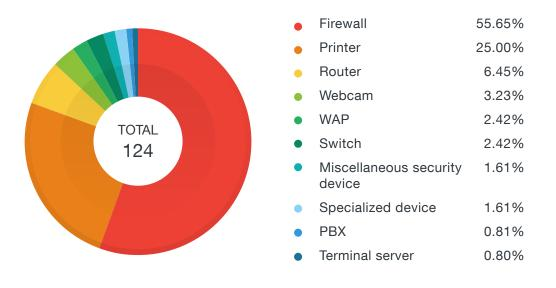


Figure 7: Exposed device types in the emergency services sector

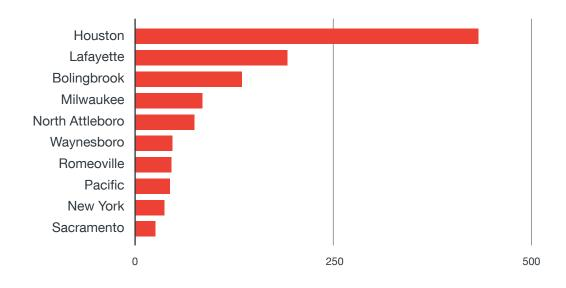


Figure 8: Cities with the highest number of exposed cyber assets in the emergency services sector

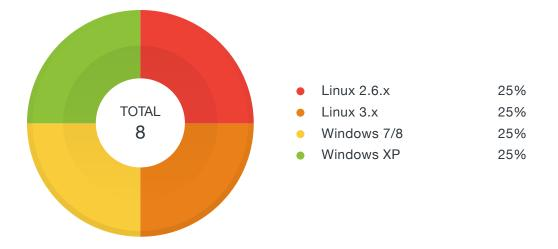


Figure 9: Exposed OSs in the emergency services sector

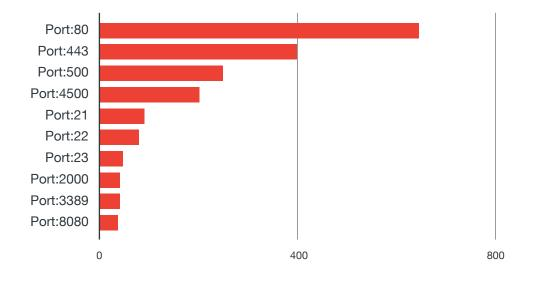


Figure 10: Exposed ports in the emergency services sector

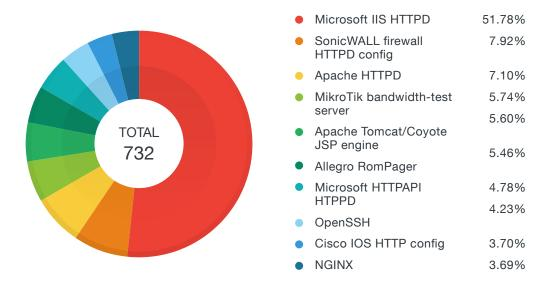


Figure 11: Exposed products in the emergency services sector

### Healthcare

Organizations that belong to the healthcare sector were identified in the Shodan US scan data using keywords such as "health," "hospital," "medical," "medicine," "pharmacy," and so on. Please note that it is not possible to get 100% coverage of all organizations that belong to the target sector using keyword search alone. Our observations on exposed cyber assets in the healthcare sector are:

- Not many cyber assets were exposed in the healthcare sector, which is good news.
- Firewalls make up the bulk of exposed devices. Printer and webcam exposure numbers were small.
- Windows (7, 8, and XP) is the most commonly used OS.
- Organizations in the healthcare sector prefer using Microsoft IIS instead of Apache.
- Web servers that communicate over ports 80 (HTTP) and 443 (HTTPS) are commonplace.
- Shodan found multiple unpatched vulnerable servers running in these organizations.


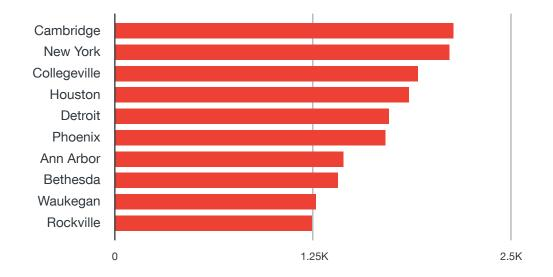
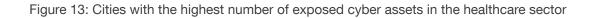


Figure 12: Exposed device types in the healthcare sector





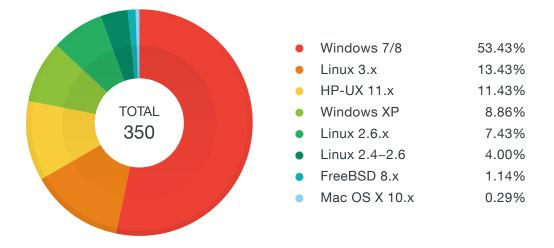


Figure 14: Exposed OSs in the healthcare sector

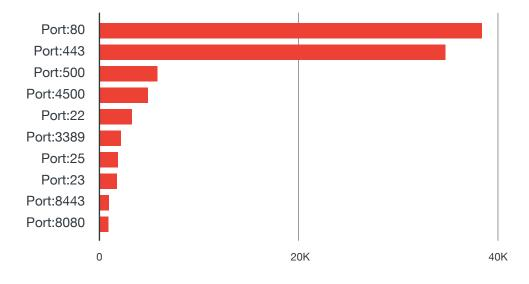


Figure 15: Exposed ports in the healthcare sector

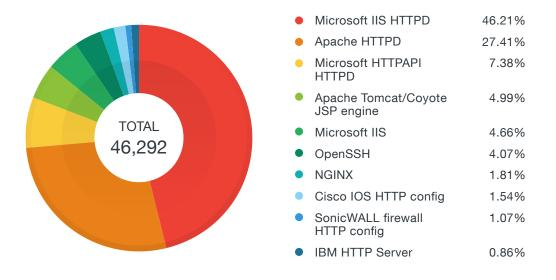


Figure 16: Exposed products in the healthcare sector

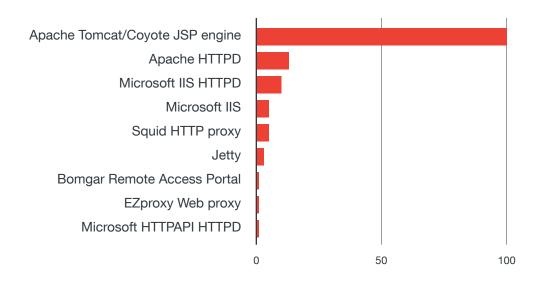


Figure 17: Exposed vulnerable products in the healthcare sector

### Utilities

Organizations that belong to the utilities sector were identified in the Shodan US scan data using keywords such as "power," "water," "electricity," and so on. Please note that it is not possible to get 100% coverage of all organizations that belong to the target sector using keyword search alone. Our observations on exposed cyber assets in the utilities sector are:

- Exposed cyber assets are mostly located in small cities and towns; not in big cities.
- Firewalls, WAPs, webcams, and routers make up the bulk of exposed devices.
- Linux is the most commonly used OS.
- Organizations run a wide variety of Web servers; most are probably embedded.
- Web servers that communicate over ports 80 (HTTP) and 443 (HTTPS) are commonplace.
- Shodan found multiple unpatched vulnerable servers running in these organizations.

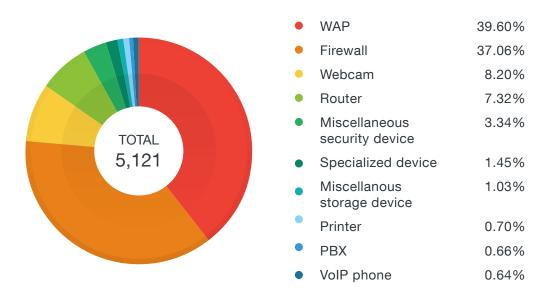


Figure 18: Exposed device types in the utilities sector

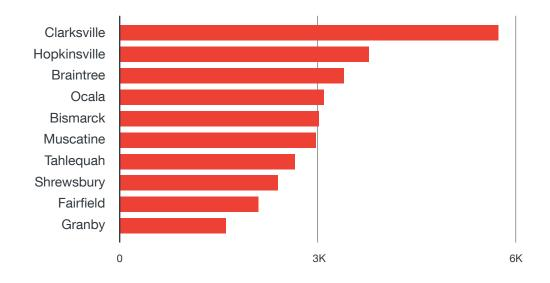


Figure 19: Cities with the highest number of exposed cyber assets in the utilities sector

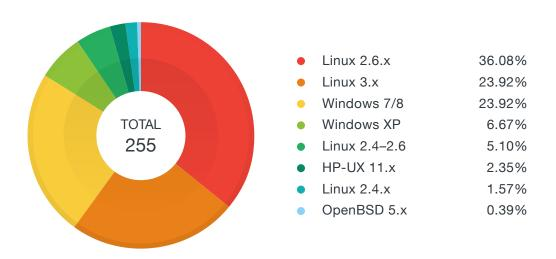


Figure 20: Exposed OSs in the utilities sector

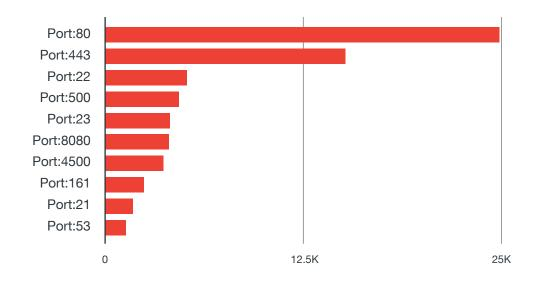


Figure 21: Exposed ports in the utilities sector

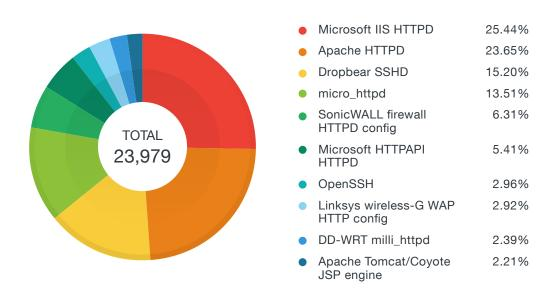


Figure 22: Exposed products in the utilities sector

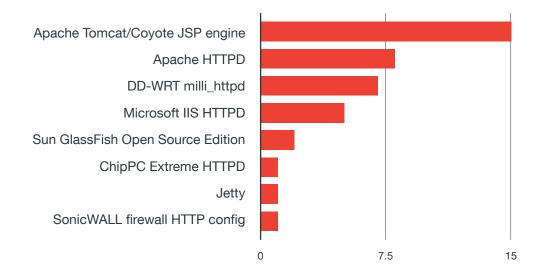


Figure 23: Exposed vulnerable products in the utilities sector

## Financial

Organizations that belong to the financial sector were identified in the Shodan US scan data using keywords such as "bank," "financial," "pension," "insurance," "mortgage," and so on. Please note that it is not possible to get 100% coverage of all organizations that belong to the target sector using keyword search alone. Our observations on exposed cyber assets in the financial sector are:

- New York City, the financial hub of the US, has the highest number of exposed cyber assets.
- Firewalls make up the bulk of exposed devices. Printer and webcam exposure numbers are small.
- Windows (7, 8, and XP) is the most commonly used OS.
- Organizations in the financial sector prefer to use Apache instead of Microsoft IIS.
- Web servers that communicate over ports 80 (HTTP) and 443 (HTTPS) are commonplace.
- Shodan found very few unpatched vulnerable servers running in these organizations.

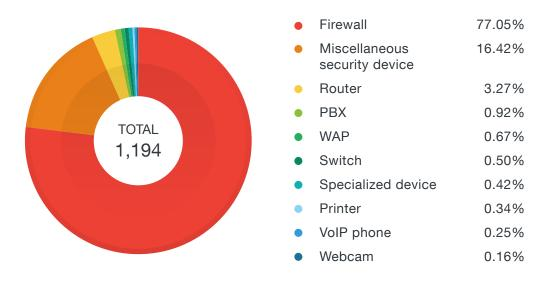


Figure 24: Exposed device types in the financial sector

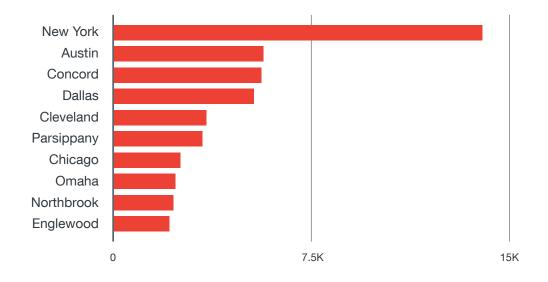


Figure 25: Cities with the highest number of exposed cyber assets in the financial sector

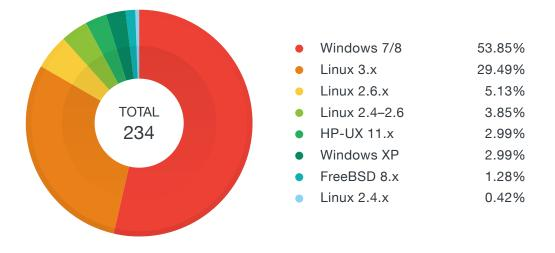


Figure 26: Exposed OSs in the financial sector

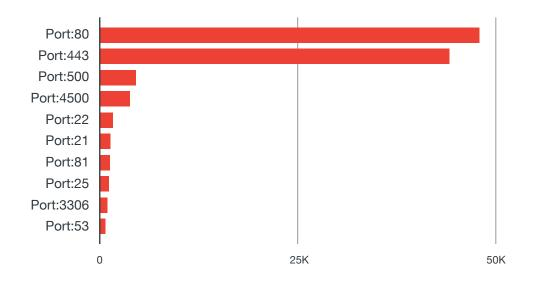


Figure 27: Exposed ports in the financial sector

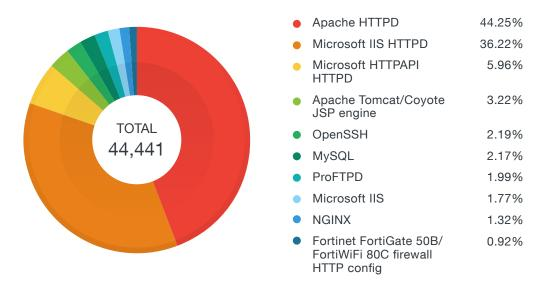


Figure 28: Exposed products in the financial sector

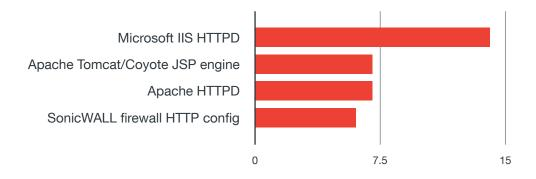


Figure 29: Exposed vulnerable products in the financial sector

## Education

Organizations that belong to the education sector were identified in the Shodan US scan data using keywords such as "education," "university," "college," "school," "research," and so on. Please note that it is not possible to get 100% coverage of all organizations that belong to the target sector using keyword search alone. Our observations on exposed cyber assets in the education sector are:

- There are a lot of exposed cyber assets in the education sector. Philadelphia alone has more than 65,000 exposed devices.
- Printers, firewalls, and webcams make up the bulk of exposed devices.
- Windows (7, 8, and XP) is the most commonly used OS.
- Organizations in the education sector prefer to use Apache instead of Microsoft IIS.
- Web servers that communicate over ports 80 (HTTP) and 443 (HTTPS) are commonplace.
- Shodan found multiple unpatched vulnerable servers running in these organizations.

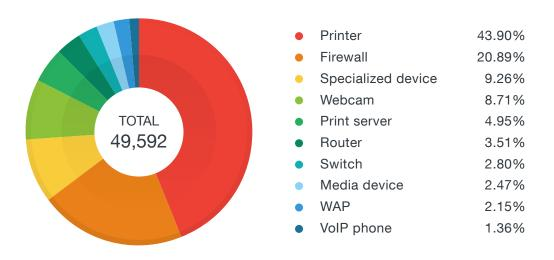


Figure 30: Exposed device types in the education sector

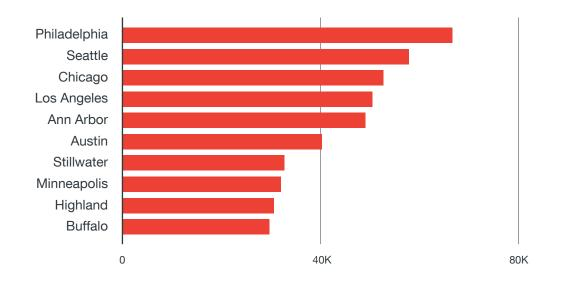


Figure 31: Cities with the highest number of exposed cyber assets in the education sector

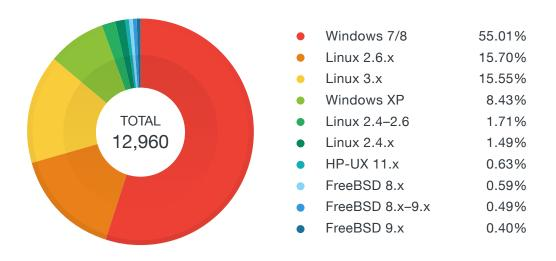
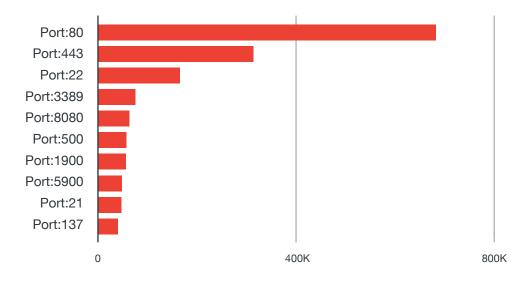
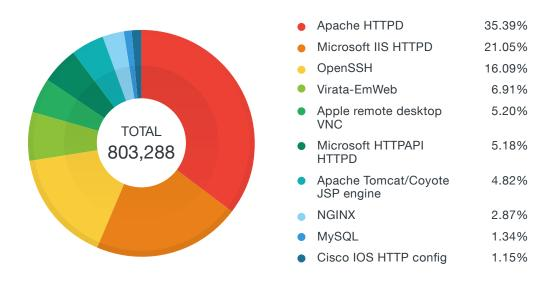


Figure 32: Exposed OSs in the education sector









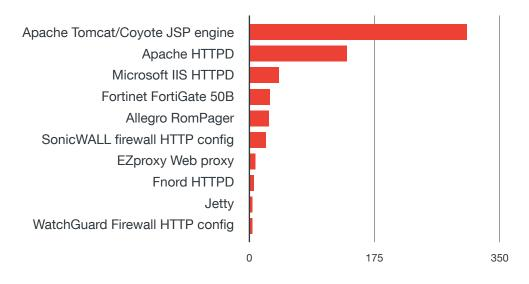


Figure 35: Exposed vulnerable products in the education sector

## Exposed ICS Devices

ICS devices are used by municipalities and corporations to operate and maintain critical infrastructure that provides essential services such as power generation, wastewater management, traffic control system management, and others. "ICS devices are operated by means of an interconnected network of devices to make automated and human-assisted decisions affecting the operation of attached mechanical actuators and sensors. The critical nature of these systems, combined with lack of security focus, makes ICS networks interesting and vulnerable targets for hackers."<sup>5</sup> A short overview of ICS devices can be found in the Appendix.

In this section, we present our findings on exposed ICS devices that are essential to daily operations and can perceptibly impact many if not all city residents.

## **Exposed ICS Protocols in Shodan**

The list of communication protocols used in the ICS environment is very large. Most of these protocols were designed for specific purposes (process, building, and power systems automation, etc.) and developed by industry working groups so devices from different manufacturers can interoperate using standardized communication protocols. Some proprietary protocols only work with equipment from the manufacturers who designed them.

Communication protocols, sometimes called "fieldbus," describe a set of rules for device communication. The fieldbus approach eliminates the need for point-to-point wiring of the field controllers with the sensors and actuators. Fieldbus also has additional functionality such as field device diagnostics and control algorithms that reduce signal routing to the field controller for every operation. The cornerstone of interoperability is a standard communication protocol. EtherNet was the perfect solution in the early 1980s, but that alone was not sufficient to support the complexities of modern industrial networks.<sup>6</sup> Application layer functions such as data formatting were also required, which is why many ICS communication protocols now use the Open Systems Interconnection (OSI) seven-layer protocol model. Communication protocols vary mostly in terms of application layer features, although the physical layer often determines performance. Fieldbus protocols that were originally developed for ICS devices include Process Field Bus (PROFIBUS), DeviceNet, ControlNet, CANopen, Interbus, and Foundation Fieldbus.

Higher-level networking protocols that use the OSI seven-layer protocol model to work with many fieldbus protocols including Process Field Net (PROFINET), EtherNet/IP, EtherNet Powerlink, EtherNet for Control Automation Technology (EtherCAT), MODBUS-IDA, and Sercos III.

To date, the Shodan crawler understands 15 ICS communication protocols<sup>7</sup> and scans for Internetexposed ICS devices that communicate using these. Shodan does this by scanning for the dedicated port numbers assigned to the ICS protocols and searching for specific keywords in the returned banner data. In this section, we present statistics on the top 4 ICS protocols (search hits >1,000) and the devices that use these protocols discovered in the February 2016 Shodan US scan data. The results presented are for all cities in the US.

### MODBUS

MODBUS is one of the oldest ICS protocols. It was first introduced in 1979 and uses serial communications to interact with programmable logic controllers (PLCs). Simple and robust, it has since become the de facto communication protocol in ICS environments. MODBUS is an application layer protocol based on a client-server or request-reply architecture. There are two types of MODBUS implementations— MODBUS Serial, which uses the High-Level Data Link Control (HDLC) standard for data transmission, and MODBUS Transmission Control Protocol/Internet Protocol (TCP/IP), which uses the TCP/IP protocol stack to transmit data.<sup>8</sup> MODBUS is an ideal protocol for Remote Terminal Unit (RTU) applications that does wireless communications. For this reason, it is used in many oil and gas, and substation applications. But MODBUS is not exclusively an industrial protocol; building, infrastructure, transportation, and energy applications also make use of its features.<sup>9</sup> Devices manufactured by Modicon and Schneider Electric make up the bulk of the MODBUS-enabled devices discovered by Shodan.

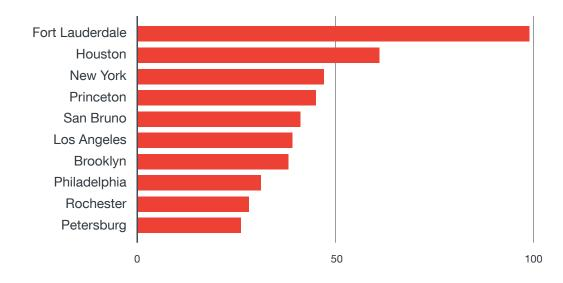


Figure 36: Top 10 locations where exposed MODBUS were found

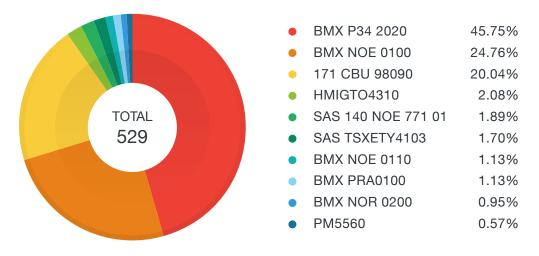


Figure 37: Exposed products that use MODBUS

### BACnet

BACnet is a communication protocol for building automation and control (BAC) networks. It was designed for communication by applications for heating, ventilating, and air-conditioning control (HVAC), lighting control, building access control, and fire detection.<sup>10</sup> BACnet is based on a "client-server" model of the world; BACnet messages are called "service requests." A client machine sends a service request to a server machine that then performs the service and reports the result to the client. BACnet rules define everything from what kind of cable to use to how to form a particular request or command in a standard way. The rules specifically relate to the needs of building automation and control equipment (i.e., they cover things such as how to ask for the value of a temperature, define a fan operating schedule, or send a pump status alarm).<sup>11</sup> Devices manufactured by Tridium and Trane make up the bulk of the BACnet-enabled devices discovered by Shodan.

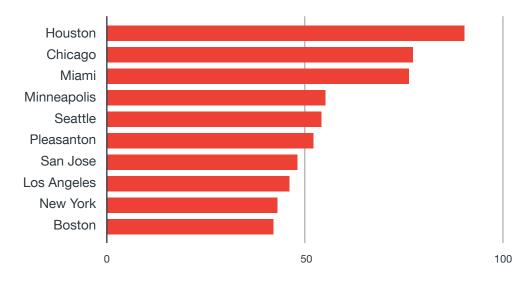


Figure 38: Top 10 locations where exposed BACnet were found

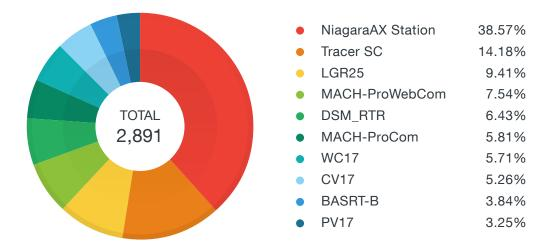


Figure 39: Exposed products that use BACnet

#### EtherNet/IP

The Common Industrial Protocol (CIP) is a set of services and messages for control, security, synchronization, configuration, information, and so forth, which can be integrated into EtherNet networks and the Internet. CIP has a number of adaptations providing intercommunication and integration for different network types, namely, EtherNet/IP, an adaptation of CIP to TCP/IP; ControlNet, an integration of CIP with Concurrent Time Domain Multiple Access (CTDMA) technologies; DeviceNet, an adaption of CIP with Controller Area Network (CAN); and CompoNet, a version adapted to Time Division Multiple Access (TDMA) technologies. EtherNet/IP is very versatile and PLCs that use it were found to be operating wastewater systems, manufacturing and oil and gas equipment, food and beverage manufacturing lines, chillers and cooling systems, sawmills, assembly and packaging lines, boilers and ovens, pumps and valves, alarm notification systems, building automation controllers, conveyors, silo elevators, and bridge operation systems. PLCs manufactured by Allen-Bradley make up the bulk of the devices discovered by Shodan.

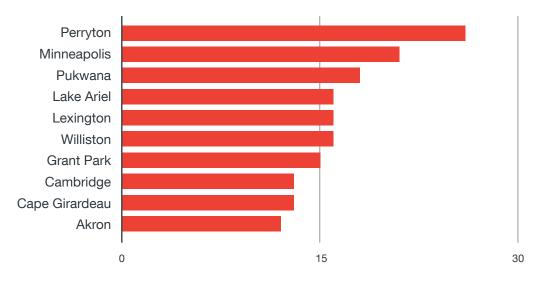
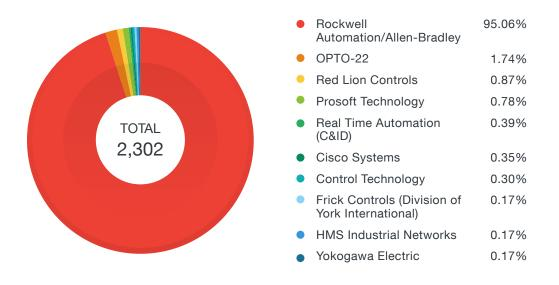
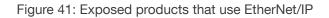


Figure 40: Top 10 locations where exposed EtherNet/IP were found





### **Tridium Fox**

Fox is a proprietary protocol that is part of the Niagara Framework developed by Tridium. The Niagara Framework is a universal software infrastructure that allows building control integrators and mechanical contractors to build custom Web-enabled applications for accessing, automating, and controlling smart devices in real-time via a LAN or the Internet.<sup>12</sup> Tridium and BACnet are the two major building automation control systems. Because Fox is used to communicate between devices without a driver, third-party systems cannot communicate with Tridium systems. Architecturally, Fox sits at the application or transport level of the TCP/IP stack. Fox uses ports 1911 and 4911 to communicate with fellow Tridium devices.<sup>13</sup> The Shodan crawler did not find any product names for devices that use Fox but we can easily guess that Tridium will be their primary manufacturer.

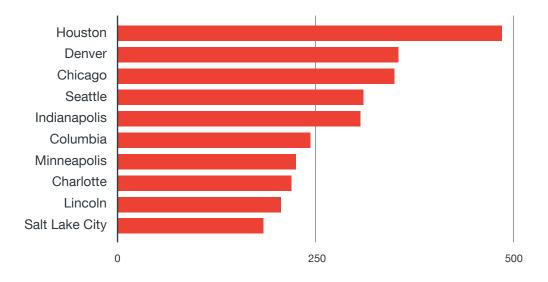


Figure 42: Top locations where exposed Tridium devices were found

### Exposed HMIs in Shodan

Shodan has an image search database<sup>14</sup> for browsing screenshots it has collected. Screenshots are collected from three different sources—Virtual Network Computing (VNC) devices, Real Time Streaming Protocol (RTSP) systems, and webcams. We searched Shodan Images for examples of HMIs (from around the world, not US only) that were exposed on the Internet. In this section, we present some of the more interesting HMI screenshots that we collected. An important consideration to keep in mind is that an exposed HMI does not mean the system was compromised, rather it was poorly configured. On the flipside, by virtue of being exposed on the Internet, the system is vulnerable to compromise.




Figure 43: Exposed HMIs discovered in Shodan Images

The screenshots show exposed HMIs for a milling machine, a roller press, a water treatment plant, a conveyor belt, a power converter, and an air-handling system. Shodan explicitly searches for exposed ICS devices by looking for ports and other metadata unique to ICS communication protocols. Given that Shodan is a public search engine, anyone can access information about exposed ICS devices on it. Someone with nefarious intentions can easily abuse this information to attack exposed ICS devices.

### **Attacks Against Exposed ICS Devices**

Kyle Wilhoit wrote two research papers in 2013 that studied attacks against Internet-exposed ICS devices. Kyle created both virtual and physical ICS/supervisory control and data acquisition (SCADA) honeypots and studied attacks against them. We present Kyle's findings here to show that Internet-exposed ICS devices are under constant threat of cyber attacks.<sup>15, 16</sup> The current state of SCADA deployments has not varied much from 30 years ago; they have not improved in terms of information security. From software development to server deployment, information security is often an afterthought in SCADA environments. Security in an ICS/SCADA network is often considered "bolt-on" or thought of "after the fact." Early on, physical isolation addressed the need for security, but modern Internet-connected devices have made physical isolation obsolete.

Controllability	Observability	Operability
Inability to bring the process or system into a desired state	Inability to measure state and maintain situational awareness	Inability of a device to achieve acceptable operations
Examples		
Control network not in a controllable state	Inability to monitor sensors (data integrity loss and/or loss of availability)	Inability to maintain optimal operations while under attack
There is no longer a control sequence that can bring a system to an intended state	Untrustworthy measurement (data has lost veracity)	The physical device has been damaged (e.g., motor burnt out, gear teeth ground down, pressure vessel burst, etc.)
The sequence of control commands is unknown to an operator (because it has been altered or potentially altered)	Measurement of all necessary quantities at the right locations is no longer possible	Inability to safely shut down
The actuator has lost connectivity or power	Inability to interpret measurements (e.g., changing the language of alerts)	Multiple operators working against each other through the same control channel

Table 1: Major setbacks that can result from a cyber attack against ICS devices<sup>17</sup> (from "From Ukraine to Pacemakers! The Real-World Consequences of Logical Attacks")

Majority of the risks for SCADA/ICS environments lie with HMIs and Data Historians. Traditional Web application vulnerabilities such SQL injections and cross-site scripting (XSS) bugs can plague HMIs. They are also affected by traditional server-side vulnerabilities (from Windows operating environments). HMI threats are likely to be introduced via connections from insufficiently secured demilitarized zones (DMZs) or business networks to ICS environments. Accessing a Data Historian (that sits in the DMZ or business network) can grant access to many systems. In some environments, Data Historians also function as "clearinghouses" for commands issued to PLCs. Hackers can issue man-in-the-middle (MitM) commands that modify PLC commands. While many ICS attacks have been publicized, many more have not been disclosed, and even those that have been made public are not clearly understood. Many attacks remain undisclosed because engineers are unable to differentiate between a cyber attack and a hardware or software failure.

Hackers who targeted Kyle's honeynet (a network of honeypots) first searched on Shodan for specific search terms. Apart from Shodan, hackers can also run numerous port scans for reconnaissance purposes.

These port scans are typically run on the first 1,024 ports. Depending on their interests, hackers can then expand their port scans to all 65,535 ports or scan dedicated ICS ports. In most cases, hackers do not perform "slow scans" (i.e., scanning at a very slow rate to avoid drawing unwanted attention). Many hackers also cluster their port scans. They do not get noticed because IT administrators do not closely monitor firewall logs. Hackers also share their ICS device discoveries in text-based sharing platforms such as Pastebin.

ICS attacks can be compared with traditional targeted attacks. Hackers perform reconnaissance on IP addresses (targets and scans the netblock in which the device is located). This stage typically involves port scanning of surrounding subnets. They fingerprint devices to find out what OSs they run and other relevant information. Hackers then attempt to identify unpatched vulnerabilities that can be exploited. Once device access is gained, persistence and lateral movement are established. In the honeynet, hackers attempted to exploit an HMI in addition to modifying MODBUS protocol traffic. The hackers attempted to log in to secure areas using default credentials; failing this, they attempted dictionary attacks to guess the password. HMIs implemented in the honeypot or honeynet had no built-in lockout mechanisms to prevent repeated log-in attempts.



Figure 44: Country origin and attack targets from "The SCADA That Didn't Cry Wolf: Who's Really Attacking Your ICS Equipment? (Part 2)"

In total, the honeynet observed 33,466 automated attacks from 1,212 unique IP addresses. Repeat offenders (hackers) often came back at dedicated times on a 24-hour cycle and attempted to not only exploit the same vulnerabilities present on the device, but also additional exploitation if they did not succeed in prior attempts. It is not possible to determine how often attacks against true Internet-facing ICS devices occur but we can safely assume that attacks against unprotected or semi-protected ICS devices happen on a regular basis.

## Defensive Strategies

Exposed cyber assets do not translate to compromise; rather, it means some device, system, or network is poorly configured. On the flipside, by virtue of being exposed on the Internet, the device or system is vulnerable to compromise. Cyber attack and data breach prevention strategies should be considered an integral part of daily business operations. The key principle of defense is to assume compromise and take countermeasures:

- Quickly identify and respond to ongoing security breaches
- Contain the security breach and stop the loss of sensitive data
- Preemptively prevent attacks by securing all exploitable avenues
- Apply lessons learned to further strengthen defenses and prevent repeat incidents

A strong security checklist includes:

- Securing the network infrastructure by:
  - Segmenting networks according to function, department, geographic location, level of security, or any other logical separation (taking contractors, third-party vendors, and others into account); for ICS the Purdue Model for Control Hierarchy<sup>18</sup> identifies different zones and levels of operations that should be separated
  - Implementing log analysis for threat detection and remediation, and building threat intelligence; the data can be fed into Security Information and Event Management (SIEM) software and help the response team understand ongoing attacks
  - Properly configured user access profiles, workstations, and servers, including Internet-connected devices using the least-privilege model
- Protecting sensitive data via:
  - Data classification by determining the sensitivity of data sets and establishing different access and processing guidelines for each category
  - ° Establishing endpoint-to-cloud protection through identity-based and cloud encryption

- Building a data protection infrastructure with multitiered access where sensitive tiers are in a disconnected network, others require multifactor authentication, and others can remain on regular file servers
- Building an incident response team consisting of technical, human resources, legal, public relations personnel, and executive management
- Building internal and collecting external threat intelligence, acted upon by knowledgeable human analysts who can determine through identifying patterns in attacker's tools, tactics, and procedures (TTPs) if an attack is ongoing inside the network

Ultimately, no defense is impregnable against determined adversaries. Having effective alert, containment, and mitigation processes is critical. Companies should further look into fulfilling the Critical Security Controls<sup>19</sup> best practice guidelines published by the Center for Internet Security. The CSC goes through periodic updates to address new risks posed by an evolving threat landscape.

Public Safety Canada provides a recommended best practices guide for organizations using ICS devices.<sup>20</sup> A more detailed document on defensive strategies for ICS devices can also be found in the Trend Micro Securing ICS Environments page.<sup>21</sup>

# Conclusion

By examining Shodan US scan data for February 2016, we profiled exposed cyber assets in organizations for six critical infrastructure sectors in the US—government, emergency services, healthcare, utilities, financial, and education. These sectors are essential to city operations and any disruption in one sector will likely impact other sectors. There are many more critical sectors in addition to the six sectors we profiled that were not included in this report. Other critical sectors include transportation, communications, food, and energy, among others. In the future, we aim to complete a comprehensive study that includes all of the critical sectors and explores their interdependencies.

We found a lot of similarities in the exposed cyber-asset profiles of the different critical sectors. Firewalls, WAPs, webcams, and routers comprise the bulk of exposed devices. The exposed devices in our focus sectors use Windows OS more than Linux. The top exposed server in the government, emergency services, healthcare, and utilities sectors is Microsoft IIS while in the financial and education sectors, it is Apache HTTPD.

The cities with the highest number of exposed cyber assets are Lafayette, Louisiana for the government sector; Houston, Texas for the emergency services sector; Cambridge, Massachusetts for the healthcare sector; Clarksville, Tennessee for the utilities sector; New York City, New York by a huge margin for the financial sector; and Philadelphia, Pennsylvania for the education sector. This is a very interesting and unpredictable mix of cities; while it is not surprising that New York City has the highest number of exposed cyber assets in the financial sector, one would assume Washington DC would logically trump Lafayette for the highest number of exposed government assets. For the utilities sector, we found that exposed cyber assets are mostly located in small cities and towns; not in big cities.

We also profiled exposed ICS devices and found that the top 4 ICS protocols are MODBUS, BACnet, EtherNet/IP, and Tridium Fox. We also discovered many exposed HMIs used for controlling ICS devices from around the world, which means that they were improperly configured and not well protected. We know from previous Trend Micro FTR research papers and real-world incidents that attacks against ICS devices are a reality and ICS device owners should not be directly connecting these devices to the Internet.

Overall, the large volume of exposed cyber assets from the different sectors suggests that even if it is relatively easy to secure a connected device, many device owners still fail to do so. Organizations, especially those considered to be part of critical infrastructure sectors, must always operate on the assumption that they have already been compromised and take steps to both detect and defend against threat actors.

## Appendix

#### **Critical Infrastructure Dependencies**

As previously mentioned, there is a significant overlap between a city's critical infrastructure and national critical infrastructure. Instead of studying exposed cyber assets from a national critical infrastructure perspective, we chose to focus on exposed cyber assets that can impact daily city operations. Whether we are studying the problem from a national or municipal level, what remains constant are the mutual interdependencies between critical infrastructure. This is a very important and complex topic that is not very well understood and yet can perceptibly affect many if not all people within the economy. To better understand the potential risks associated with exposed cyber assets in critical sectors such as government, healthcare, and finance, among others, we first need to understand their interdependencies. In this section, we present material from Tyson Macaulay's book, "Critical Infrastructure—Understanding Its Component Parts, Vulnerabilities, Operating Risks, and Interdependencies," which explores critical infrastructure interdependencies.<sup>22</sup>

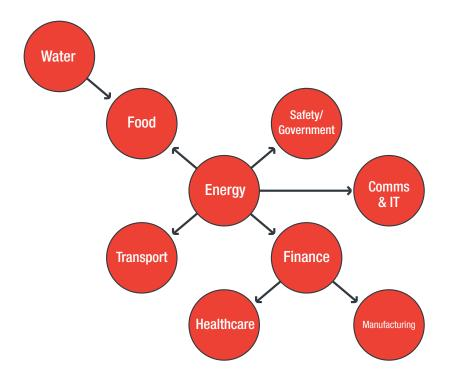
The book defines "critical infrastructure" as "organizations delivering goods and services in an economy that is fundamental to the functioning of society and the economy." Critical infrastructure have mutual interdependencies; the impact on one will be felt by others. Information about interdependencies between critical infrastructure is considered highly sensitive and not readily available to the public. Indicators of interdependencies could be either econometric or data-dependency metrics—all sectors spend and manage money; all sectors send and receive information. Money and data are the lowest common denominators of modern economies and critical infrastructure sectors so it makes perfect sense to study critical infrastructure interdependencies using these two metrics.

First-order impacts are the direct effects of an incident on an entity, whether this is physical (earthquake, fire, etc.) or logical (software bugs, data loss, network failure, etc.). Second-order impacts are the bread and butter of interdependency analysis; they reflect what happens as a cascading result of first-order impacts. How are the risks of the impact on the first entity conducted outward to the client base or supply chain? Second-order impacts are likely to arrive in the form of a completely distinct threat or risk from the original first-order impact. A tertiary impact is basically a second-order impact of a second-order impact. For example, a fire in a first entity results in the failure of services to arrive at a second entity, which slows down its production and forces cancellation of some just-in-time deliveries that ultimately results in shortage of perishable hospital supplies. Some critical infrastructure are so interlinked with adjacent ones within the same sector or different sectors that impacts can conduct from one to the other almost seamlessly, disregarding national or state borders (e.g., oil production and oil transportation via pipelines, electricity generation, and the transmission grid).

Using sector input (use or buying) and output (make or selling) dollar figures, input-output (I-O) ratios have been calculated for nine critical infrastructure in the US (energy, communications, financial, health, food, water, transportation, safety or government, and manufacturing). Please refer to the book, "Critical Infrastructure—Understanding Its Component Parts, Vulnerabilities, Operating Risks, and Interdependencies," chapter 2, Econometrics and Critical Infrastructure Interdependency, for raw data and calculation details of the I-O ratios.

	Energy	Communications	Financial	Healthcare	Food	Water	Transportation	Government	Manufacturing
Energy	1	1.845	1.185	~	365.092	123.101	1.902	~	6.5
Communications	0.542	1	1.055	11733.65	4648.75	0.051	1.788	~~~~~~~~~~~~~~~~~~~~~~~~~~~~~~~~~~~~~~~	2.37
Financial	0.844	0.948	1	101300	168451.3	0.297	1.471	∞	2478.835
Healthcare	0	0	0	1	0	0	0.009	~~~~~~~~~~~~~~~~~~~~~~~~~~~~~~~~~~~~~~~	0
Food	0.003	0	0	~	1	0	0.026	∞	0.123
Water	0.008	19.757	3.367	~	38024.09	1	0.026	~~~~~~~~~~~~~~~~~~~~~~~~~~~~~~~~~~~~~~~	10.923
Transportation	0.526	0.559	0.649	109.494	38.144	38.29	1	~~~~~~~~~~~~~~~~~~~~~~~~~~~~~~~~~~~~~~~	1.969
Government	0	0	0	0	0	0	0	~~~~~~~~~~~~~~~~~~~~~~~~~~~~~~~~~~~~~~~	~
Manufacturing	0.154	0.422	0	~	8.103	0.092	0.508	~~~~~~~~~~~~~~~~~~~~~~~~~~~~~~~~~~~~~~~	1

- Table 2: US sector dependency I-O ratios from "Critical Infrastructure—Understanding Its ComponentParts, Vulnerabilities, Operating Risks, and Interdependencies," chapter 2, page 83
- An I-O ratio of <0.5 means the sector in the adjacent column is strongly independent (i.e., sells much more than it spends with a given sector in the adjacent row).
- An I-O ratio of >0.5 but <1.0 means the sector in the adjacent column is somewhat independent (i.e., sells more than it spends with a given sector in the adjacent row).</li>
- An I-O ratio of >1.0 but <1.5 means the sector in the adjacent column is somewhat dependent (i.e., sells less than it spends with the sector in the adjacent row).</li>
- An I-O ratio of >1.5 means the sector in the adjacent column is strongly dependent (i.e., sells much less than it spends with the sector in the adjacent row).
- $\infty$  is indicated where the output to the sector is zero.



Using these econometric I-O ratios, the following critical infrastructure dependency graph was generated.

Figure 45: US critical infrastructure dependency flow according to I-O metrics from "Critical Infrastructure—Understanding Its Component Parts, Vulnerabilities, Operating Risks, and Interdependencies," chapter 2, page 100

Relationships are organized starting with the sector with the lowest sum of I-O ratios while the strongest dependency is indicated by arrows. One-to-one intensity is based on the sectors with the fewest negative dependency relationships (an I-O ratio of >1), tracing according to which sectors have the strongest overall I-O dependency with the top sector (an I-O ratio of <1). The graph indicates at least one important piece of information about critical infrastructure interdependency and risks in the US—from an I-O assessment perspective, energy is the top critical infrastructure. A failure in the energy sector will most likely directly impact at least five other sectors, and the other remaining three sectors through the possibility of cascading failures.

Over 4,000 distinct data dependency metrics were gathered from nine critical infrastructure stakeholders in the US (energy, communications, finance, health, food, water, transportation, safety or government, and manufacturing) around interdependency within critical infrastructure sectors. These data dependency metrics were used to calculate inbound-outbound data ratios similar to the econometric I-O ratios discussed earlier. Please refer to the book, "Critical Infrastructure—Understanding Its Component Parts, Vulnerabilities, Operating Risks, and Interdependencies," chapter 3, Information and Data Dependency Analysis, for raw data and calculation details of the inbound-outbound data ratios. Using the inbound-outbound data ratios, the following critical infrastructure dependency graph was generated.

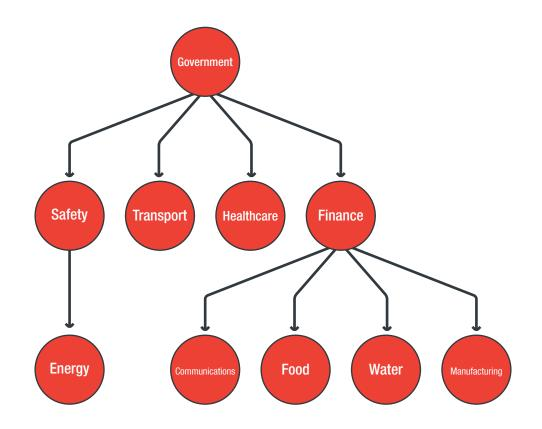


Figure 46: US critical infrastructure dependency flow according to inbound-outbound data ratios from "Critical Infrastructure—Understanding Its Component Parts, Vulnerabilities, Operating Risks, and Interdependencies," chapter 3, page 139

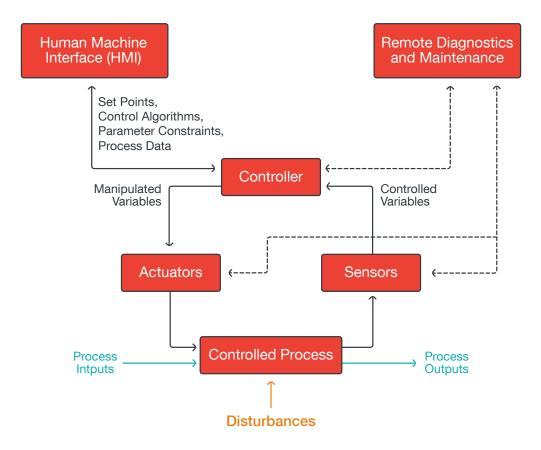
The graph shows potential routes of cascading impacts when the sector with the largest outbound rating is placed at the top, and the sectors with the strongest relationship to the top sector are subsequently placed beneath. Below those points are the sectors with the strongest relationships with the "second-level" seconds. One-to-one intensity is based on the sectors with the fewest negative dependency relationships (an inbound-outbound ratio of >1), tracing downward according to which sectors have the most positive overall inbound-outbound dependency (an inbound-outbound ratio of <1). From the graph, we observe that the government sector has no negative dependency relationships. The government and finance sectors were among the top critical infrastructure sectors in terms of criticality of information and data to other sectors.

The common threads that bind all critical infrastructure are money and information flows, both of which are incubated in cyberspace. It thus follows that threats to the fabric of cyberspace conduct risks across all sectors. These exposures precipitate both logical and physical impacts. Cyberspace threats to critical infrastructure are exacerbated by the convergence of the globalization of supply chains, the introduction of disruptive technologies, and the criminalization of cyberspace.

#### **Overview of ICS Devices**

"ICS" is a general term that encompasses several types of control systems, including SCADA systems, Distributed Control Systems (DCSs), and other control system configurations such as skid-mounted PLCs often found in the industrial sector and critical infrastructure. ICS devices are typically used in industries such as electrical, water and wastewater, oil and natural gas, mining, chemical, transportation, pharmaceutical, pulp and paper, food and beverage, and discrete manufacturing (e.g., automotive, aerospace, and durable goods).<sup>23</sup>

The actual implementation of an ICS environment may be a hybrid of DCS and SCADA systems, incorporating attributes from both. DCS and PLC controlled systems are generally found in factory or plant-centric areas, whereas SCADA systems are geographically dispersed, often in remote locations. DCS and PLC use high-speed LAN for communication whereas SCADA systems are designed for long-distance communication and can handle transmission delays and data loss. DCS and PLC systems employ a greater degree of closed-loop (feedback) control compared to SCADA systems because the industrial processes they control need constant monitoring to reduce errors and prevent disruptions. The basic operations of an ICS environment are shown in the following diagram.





The main components are:

- Control loop: Consists of sensors for measurement; controller hardware such as PLCs; actuators such as control valves, breakers, switches, and motors; and the communication of variables. Controlled variables are transmitted to the controller from the sensors. The controller interprets these signals, generates manipulated variables in response to the received set points, and transmits them to the actuators.
- HMIs: Graphical user interface (GUI)-based applications for interacting with the controller hardware. The operator uses an HMI to monitor and configure set points, control algorithms, and adjust and establish parameters in controllers. The HMI also displays status information and historical data.
- Remote diagnostics and maintenance: Used to identify, prevent, and recover from abnormal operations or failures.

Other important components of an ICS environment are:

- Control server: Hosts the DCS or PLC supervisory control software that communicates with lowerlevel control devices. The control server accesses subordinate control modules over an ICS network.
- SCADA server or master terminal unit (MTU): Acts as the master in a SCADA system. Remote terminal units and PLCs located in remote field sites act as slaves.
- Remote terminal unit (RTU): A special-purpose data acquisition and control unit designed to support SCADA remote stations. RTUs are often equipped with wireless radio interfaces to support remote situations where wired communication is unavailable. Sometimes, PLCs are implemented as field devices to serve as RTUs.
- Intelligent Electronic Device (IED): A "smart" sensor or actuator containing the intelligence required to acquire data, communicate with other devices, and perform local processing and control. The use of IEDs in SCADA and DCS systems allows for automatic control at the local level.
- Data Historian: A centralized database for logging all process information within an ICS environment. This data is used for process analysis, statistical process control, and enterprise level planning.
- I/O server: A control component responsible for collecting, buffering, and providing access to process information collected from PLCs, IEDs, and RTUs. An I/O server can reside on the control server or a separate machine. I/O servers are also used for interfacing with third-party control components such as an HMI or a control server.

Wired, wireless, or hybrid (wireless-wired), is an important component of the ICS environment. ICS environments use different network topologies, depending on the requirements of control systems. Control networks are integrated with a corporate network to give enterprise-level decision-makers access to production and operations data. ICS environments use Internet-based IT and enterprise integration strategies to merge control and corporate networks. The main components of an ICS network are:

- Fieldbus network: Links sensors and actuators to a PLC or other controllers. Fieldbus networks eliminate the need for point-to-point wiring between a controller and sensors or actuators. Devices communicate with controllers using protocols such as Profibus, MODBUS, ControlNet, P-Net, and others.
- Control network: Connects the supervisory control to lower-level control modules.
- Communication routers: Network devices that forward data packets between computer networks. Routers are used to connect MTUs and RTUs to long-distance network media for SCADA communication, connect ICS servers to a LAN or a Wide Area Network (WAN), and others.
- Firewalls: Network devices that filter traffic between two or more networks. In an ICS environment, firewalls are used to manage network segregation strategies.
- Modems: Network devices that enable computers to transmit data over telephone or cable connections. The modem modulates and demodulates analog carrier signals for encoding and decoding digital information. Modems are used in SCADA systems to enable long-distance serial communications between MTUs and remote field devices. They are also used in SCADA systems, DCS, and PLCs for gaining remote access for operational and maintenance functions.
- Remote access points: Distinct devices, areas, and locations of a control network for remotely configuring control systems and accessing process data.

#### **Determining ICS Device Functions**

Looking at exposed ICS devices in Shodan, it quickly becomes apparent that the platform has plenty of device data but insufficient information about their functions (i.e., what is the device function?). For completeness of the discussion, we present research done by Major Paul M. Williams for his MSc Thesis at the Air Force Institute of Technology on a noninvasive method for distinguishing the function of ICS devices based on returned PLC programming information.

The goal of Major Williams's research was to devise a non-invasive method for distinguishing Internet-facing ICS devices that control processes without impacting PLC task execution times. "Impact" is defined as a statistically significant increase in execution time. Collecting PLC code from Internet-facing ICS devices must not impact their operations, as that might cause injury and damage. While no known serious attacks to date have been attributed to Shodan, it can serve as an anonymous reconnaissance platform that can facilitate targeting ICS devices for hackers with both the desire and capability to carry out attacks.

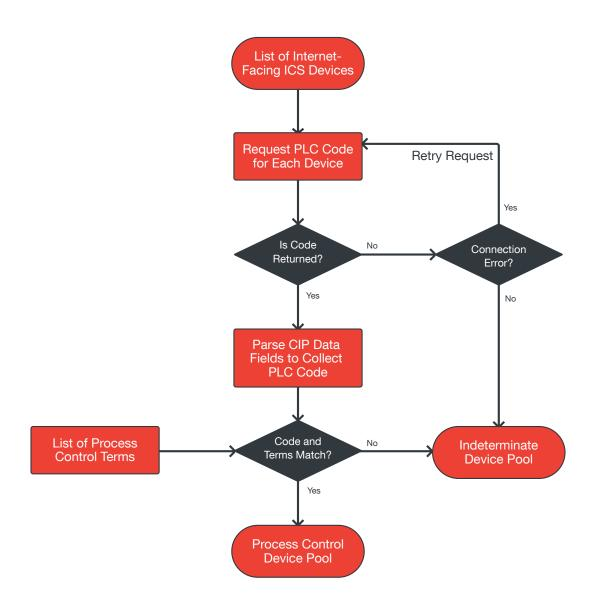


Figure 48: Process to distinguish Internet-facing ICS devices from "Distinguishing Internet-Facing ICS Devices Using PLC Programming Information," page 26

RSLogix 5000 is a software application from Allen-Bradley that provides programming, control, and troubleshooting services for their PLCs. It communicates with PLCs using EtherNet/IP, which adapts CIP to standard EtherNet. It uploads PLC code to a device by making several CIP requests for Class and instance values for Task, Program, Routine, and Tag. By reverse-engineering CIP requests using WireShark, it is possible to spoof CIP requests by replicating certain parts of the upload process and obtain PLC code without using RSLogix. Once the PLC code is obtained, it is manually inspected and each response is categorized based on attributes found in the code using a list of process control terms commonly used across multiple critical infrastructure sectors. PLC code containing process control terms indicate that the device likely controls a physical industrial process.

Of the 154 Internet-connected PLCs queried, 91 were identified as process control devices and 63 were identified as indeterminate (refer to the flowchart above). EtherNet/IP is very versatile and PLCs that use it were found to be operating wastewater systems, manufacturing equipment, oil and gas equipment, food and beverage manufacturing lines, chillers and cooling systems, sawmills, assembly and packaging lines, boilers and ovens, pumps and valves, alarm notification systems, building automation controllers, conveyors, silo elevators, and bridge operation systems. Lack of EtherNet/IP and CIP authentication allows the scripts used in this research to send CIP commands to any Internet-connected PLC for execution. An ICS application layer protocol with security features such as built-in authentication would dramatically increase the security of any ICS device that are discoverable online via Shodan or similar search engines. Future research can expand the scope of PLCs tested to determine if the results of this research's success translates to other manufacturers' devices.

In our research on exposed ICS devices, we did not attempt to determine their functions because it would be outside the scope of the study. We included Major Williams's research in this write-up to demonstrate that it is indeed possible to determine the functions of exposed ICS devices. Hackers targeting ICS infrastructure can use these and similar techniques to determine functions so they can more effectively exploit the devices.

## References

- 1. Numaan Huq, Stephen Hilt, and Natasha Hellberg. (2017). *Trend Micro Security News.* "US Cities Exposed." Last accessed on 15 February 2017, http://www.trendmicro.com/vinfo/us/security/news/internet-of-things/us-cities-exposed.
- United Nations (UN). (10 July 2014). United Nations. "World's Population Increasingly Urban with More Than Half Living in Urban Areas." Last accessed on 25 September 2016, http://www.un.org/en/development/desa/news/population/worldurbanization-prospects-2014.html.
- 3. US Department of Commerce. (2017). *US Census Bureau*. "US Census Bureau: FAQs." Last accessed on 25 September 2016, https://ask.census.gov/faq.php?id=5000&faqId=5971.
- 4. Wikimedia Foundation Inc. (4 January 2017). *Wikipedia.* "List of Metropolitan Statistical Areas." Last accessed on 25 September 2016, https://en.wikipedia.org/wiki/List\_of\_Metropolitan\_Statistical\_Areas.
- Paul M. Williams. (28 May 2014). Air Force Institute of Technology. "Distinguishing Internet-Facing ICS Devices Using PLC Programming Information." Last accessed on 24 September 2016, https://www.hsdl.org/?view&did=757013.
- Alexandra Dopplinger. (21 June 2007). *EE Times*. "Why So Many Industrial Network Protocols?" Last accessed on 26 April 2016, http://www.eetimes.com/document.asp?doc\_id=1274052.
- 7. Shodan. (2013–2017). Shodan. "ICS." Last accessed on 4 January 2017, https://www.shodan.io/explore/category/industrialcontrol-systems.
- Miguel Collantes and Antonio Padilla. (May 2015). INCIBE. "Protocols and Network Security in ICS Infrastructures." Last accessed on 26 April 2016, https://www.incibe.es/extfrontinteco/img/File/intecocert/ManualesGuias/incibe\_protocol\_net\_ security\_ics.pdf.
- 9. MODBUS. (2016). MODBUS. "MODBUS FAQ." Last accessed on 5 October 2016, http://www.modbus.org/faq.php.
- 10. Wikimedia Foundation Inc. (12 April 2016). Wikipedia. "BACnet." Last accessed on 26 April 2016, https://en.wikipedia.org/wiki/ BACnet.
- 11. BACnet. (October 1998). *BACnet.org.* "BACnet: Answers to Frequently Asked Questions." Last accessed on 5 October 2016, http://www.bacnet.org/FAQ/HPAC-3-97.html.
- 12. Wikimedia Foundation Inc. (4 November 2015). *Wikipedia.* "Tridium." Last accessed on 27 September 2016, https://en.wikipedia.org/wiki/Tridium.
- 13. Phil Zito. (12 May 2013). *Building Automation Monthly.* "What Is Tridium Part 1." Last accessed on 5 October 2016. http://buildingautomationmonthly.com/what-is-tridium/.
- 14. Shodan. (2017). Shodan Account. "Welcome." Last accessed on 4 January 2017, https://account.shodan.io/ login?continue=http%3A%2F%2Fimages.shodan.io%2F.
- Kyle Wilhoit. (15 May 2013). Trend Micro Security Intelligence. "Who Is Really Attacking Your ICS Devices?" Last accessed on 26 September 2016, http://www.trendmicro.com/cloud-content/us/pdfs/security-intelligence/white-papers/wp-whos-reallyattacking-your-ics-equipment.pdf.
- Kyle Wilhoit. (27 August 2013). Trend Micro Security Intelligence. "The SCADA That Didn't Cry Wolf: Who's Really Attacking Your ICS Equipment? (Part 2)." Last accessed on 26 September 2016, http://www.trendmicro.com/cloud-content/us/pdfs/ security-intelligence/white-papers/wp-the-scada-that-didnt-cry-wolf.pdf.
- 17. Éireann Leverett and Marie Moe. (March 2016). RSA Conference 2016. "From Ukraine to Pacemakers! The Real-World Consequences of Logical Attacks." Last accessed on 21 September 2016, https://www.rsaconference.com/writable/ presentations/file\_upload/hta-f03-from\_ukraine\_to\_pacemakers\_the\_real-world\_consequences\_of\_logical\_attacks.pdf.

- 18. Cisco. (10 December 2013). *Cisco.* "Converged Plantwide Ethernet (CPwE) Design and Implementation Guide." Last accessed on 7 January 2017, http://www.cisco.com/c/en/us/td/docs/solutions/Verticals/CPwE/CPwE\_DIG/CPwE\_chapter2.html.
- CIS. (2016). C/S. "CIS Controls for Effective Cyberdefense." Last accessed on 7 January 2017, https://www.cisecurity.org/ critical-controls/.
- 20. Public Safety Canada. (2 December 2015). *Government of Canada.* "ICS Cybersecurity: Recommended Best Practices." Last accessed on 4 May 2016, https://www.publicsafety.gc.ca/cnt/rsrcs/cybr-ctr/2012/tr12-002-en.aspx.
- 21. Numaan Huq. (15 February 2017). Trend Micro Security News. "Defensive Strategies for Industrial Control Systems." Last accessed on 15 February 2017, http://www.trendmicro.com/vinfo/us/security/news/cyber-attacks/defensive-strategies-for-industrial-control-systems.
- 22. Tyson Macaulay. (2009). "Critical Infrastructure-Understanding Its Component Parts, Vulnerabilities, Operating Risks, and Interdependencies."
- 23. Keith Stouffer, Joe Falco, and Karen Scarfone. (June 2011). *NIST.* "Guide to ICS Security." Last accessed on 24 September 2016, http://nvlpubs.nist.gov/nistpubs/SpecialPublications/NIST.SP.800-82.pdf.

Created by:

### **TrendLabs**

The Global Technical Support and R&D Center of TREND MICRO

#### TREND MICRO™

Trend Micro Incorporated, a global cloud security leader, creates a world safe for exchanging digital information with its Internet content security and threat management solutions for businesses and consumers. A pioneer in server security with over 20 years experience, we deliver top-ranked client, server, and cloud-based security that fits our customers' and partners' needs; stops new threats faster; and protects data in physical, virtualized, and cloud environments. Powered by the Trend Micro™ Smart Protection Network™ infrastructure, our industry-leading cloud-computing security technology, products and services stop threats where they emerge, on the Internet, and are supported by 1,000+ threat intelligence experts around the globe. For additional information, visit www.trendmicro.com.

Securing Your Journey to the Cloud www.trendmicro.com

©2017 by Trend Micro, Incorporated. All rights reserved. Trend Micro and the Trend Micro t-ball logo are trademarks or registered trademarks of Trend Micro, Incorporated. All other product or company names may be trademarks or registered trademarks of their owners.